Fruitfulness of tablegrapes. A scoping study.

TG03011

David Oag Department of Primary Industries and Fisheries, Queensland.





BOGGO
634.823
OAG 2005 C1

Know-how for Horticulture™

#### TG03011

David Oag Department of Primary Industries and Fisheries PO Box 501, Applethorpe, Qld 4380

### Project Team.

Kristen Pitt, Department of Primary Industries, Irymple, Victoria.
Peter Clingeleffer, CSIRO, Merbein, Victoria.
Dr Mark Kristic, Department of Primary Industries, Irymple, Victoria.
Alex Banks, Department of Primary Industries and Fisheries, Applethorpe, Queensland.
lan Cameron, Western Australian Department of Agriculture, Perth.
Geoff Kenna, Department of Business, Industry and Regional Development, Alice Springs, Northern Territory.

28 February 2005.

### **Acknowledgements**

Financial support for this project was provided by the Australian tablegrape industry through Horticulture Australia Ltd. The financial support of the Department of Primary Industries and Fisheries is acknowledged. The support of the Department of Primary Industries (Victoria), CSIRO, Department of Business, Industry and Regional Development, and Western Australian Department of Agriculture is appreciated. The work of Jillian Smith in collating the information from the questionnaires is appreciated. The contribution of numerous tablegrape growers around Australia is greatly appreciated.

#### **Disclaimer**

Any recommendations contained in this publication do not necessarily represent current Horticulture Australia policy. No person should act on the basis of the contents of this publication, whether as to matters of fact or opinion or other content, without first obtaining specific, independent professional advice in respect of the matters set out in this publication.

#### **MEDIA SUMMARY**

A research, development and extension plan for the low fruitfulness problem in the tablegrape variety Menindee Seedless has recently been developed for the Australian tablegrape industry.

Symptoms of low fruitfulness include a lack of bunches and undersized bunches that are too small for premium quality fruit.

The plan outlines the key areas for research, development and extension work and future industry investment.

Horticulture Australia Ltd. on behalf of the Australian tablegrape industry, commissioned a national scoping study to determine the varieties affected by poor fruitfulness, the nature of the problem and severity in each of the production districts across Australia.

The scoping study was undertaken a team of tablegrape researchers from around Australia. The team was led by David Oag, Department of Primary Industries and Fisheries, and included scientists from CSIRO, Department of Primary Industries (Victoria), Northern Territory Department of Business, Industry and Regional Development, and Agriculture Western Australia.

Capturing the experiences of tablegrape growers from around Australia was a key aspect/step in establishing the fruitfulness problem and developing the RD&E plan. As part of the industry consultation process questionnaires were sent to tablegrape growers across Australia. Regional industry forums were subsequently held to expand on the information collected from the questionnaires.

Mr Oag said "feedback from industry demonstrated that Menindee Seedless was the variety worst affected by poor fruitfulness or a lack of bunches. Menindee Seedless is the most important variety within the tablegrape industry across northern Australia, making up approximately 70% of plantings.

As an early ripening, white seedless tablegrape Menindee Seedless is highly sought after by retailers and consumers.

In describing the RD&E plan Mr Oag said the plan contains two major strategies. The first is research to establish the key times in the floral cycle of Menindee Seedless in subtropical environments plus the factors for fruitfulness. The second is field research to develop vineyard management practices effective in maximising the fruitfulness of Menindee Seedless. "A lot of this field work can be successfully and cost effectively completed within existing tablegrape grower development groups such as GoGrape and Grape Cheque" Mr Oag said.

The other strategies within the plan include developing alternative varieties, a coordinated and enhanced transfer of information to growers, and development of financial information to assist Menindee Seedless growers in considering their options to growing Menindee Seedless.

Tablegrape growers and members of the public can obtain a copy of the RD&E investment plan from Horticulture Australia Ltd or their state representative of the Industry Advisory Committee.

### **TECHNICAL SUMMARY**

Low fruitfulness can be a substantial problem in tablegrapes, particularly when grown in tropical environments. A scoping study was undertaken to ascertain the extent, nature and regional severity of the poor fruitfulness problem in tablegrapes across Australia.

Consultation with growers across Australia was the major source of local information on the problem. A questionnaire was sent to tablegrape growers in all the major production districts across Australia. The questionnaire included all tablegrape varieties and sought information on vine performance over a five year period. A number of regional forums were held to expand on the information gathered through the questionnaire. Several interviews with individual growers proved highly effective in obtaining specific details about the fruitfulness problem and the effectiveness of individual management practices.

Menindee Seedless was identified as the variety worst affected by low fruitfulness. Crimson Seedless suffers a mild fruitfulness problem, as does Thompson Seedless in more tropical locations (eg Carnarvon, Mareeba).

The low fruitfulness problem in Menindee Seedless occurs in tropical and temperate production districts in Australia. However, the problem is more severe in subtropical regions (ie NT, Qld, WA - Carnarvon).

The importance of Menindee Seedless within the Australian tablegrape industry warrants a concerted effort to resolve the low fruitfulness problem. Menindee Seedless makes up approximately 70% of plantings across northern Australia and is highly sought after by retailers and consumers. Currently there is no alternative early ripening, white seedless variety with a high level of recognition within the domestic market that could replace Menindee Seedless.

Bunch number and bunch size as the key components of fruitfulness is discussed, along with possible contributing factors. Gaps in current knowledge of the floral cycle, particularly for Menindee Seedless in subtropical environments, are highlighted. Times in the floral cycle when disruption to floral development may occur, resulting in partially developed floral structures or death of the floral primordium, is also discussed. Symptoms of poor fruitfulness observed in Australian vineyards are described.

A plan of research, development and extension activities to address the low fruitfulness problem has been designed. The first step involves establishing the timing of floral initiation and the key times in the floral cycle of Menindee Seedless, particularly in subtropical environments. The next step is to establish effective management practices that maximise the fruitfulness of Menindee Seedless.

Three smaller activities within the RD&E plan that can occur concurrently are:

- Identify and develop alternative varieties from the Australian breeding programme and imported varieties,
- information transfer to improve grower knowledge of the floral cycle and key factors contributing to fruitfulness, and
- comparative financial information on the viability of growing Menindee
   Seedless and the options available to growers.

It is recommended the Industry Advisory Committee accepts and utilise the RD&E plan to guide future industry investment in projects addressing the poor fruitfulness problem.

#### INTRODUCTION

This scoping study was commissioned by the tablegrape Industry Advisory Committee within Horticulture Australia Ltd.

The brief was ".....to design a research programme in fruitfulness of tablegrapes".

All tablegrape varieties were included during the industry consultation process, when feedback was sought from growers on the incidence of fruitfulness problems. It quickly became evident that Menindee Seedless was the primary variety with serious fruitfulness problems across Australia. Crimson Seedless was occasionally mentioned as having a mild fruitfulness problem.

Menindee Seedless constitutes approximately 70% of tablegrape plantings in the Northern Territory and Queensland, and is an important early season, white seedless variety in temperate production regions. Inconsistent, unpredictable and relatively low yield is a significant problem of Menindee Seedless, particularly in the subtropical environments of northern Australia.

Crimson Seedless is a fast emerging tablegrape variety in Australia, as evidenced by the rapid increase in plantings in both temperate and subtropical regions, and the success of the product in the market place (particularly exported fruit). The continued success of Crimson Seedless will in part depend upon improvements in vine productivity, and hence improvements in bud fruitfulness.

The purpose of this scoping study was to ascertain the severity of the poor fruitfulness problem in tablegrape varieties in Australia, the production districts where the problem is worst, and the management practices growers had found to be effective in improving fruitfulness.

A plan of research, development and extension activities addressing the problem of poor fruitfulness of tablegrapes was requested, for the purpose of guiding future industry investment.

The scoping study and this report concentrates on Menindee Seedless, the worst affected variety.

### **METHODOLOGY**

A. Industry consultation to canvass the experiences and current knowledge of tablegrape growers around Australia in managing the fruitfulness of tablegrapes.

Two methods were used in consulting with industry, namely a questionnaire and regional forums

### (a) Questionnaire

It is recognised that the tablegrape industry in Australia is very competitive, and that many individual operators jealously protect details of their vineyard practices and vine performance. It was therefore important to provide operators with a confidential opportunity to volunteer the specific information sought on the performance of Menindee Seedless.

A questionnaire was used to ascertain the severity of the fruitfulness problem around Australia, the tablegrape varieties affected, and identify the regions where the problem is most pronounced.

The questionnaire was designed to include quantitative responses where growers could use their vineyard records, and qualitative responses drawing upon their observations and experience.

The questionnaire provided individuals with the opportunity to be open and candid about their personal experiences as all responses remained private and confidential.

A copy of the questionnaire is included in Appendix 1. It was distributed as follows:

#### Queensland

A total of 180 questionnaires were posted to growers throughout Queensland.

#### Victoria

In Victoria the questionnaire was in the first instance distributed by hand to members of the Grape Cheque groups. There was a subsequent mail out to tablegrape growers in the Robinvale area, with 65 questionnaires being distributed in this way.

The major impediment to distributing the questionnaire on an industry-wide scale in the Sunraysia was the difficulty in obtaining access to comprehensive and up-to-date mailing lists of tablegrape growers. This is likely to be a problem with any future activities requiring the canvassing of all operators within the industry.

#### **Northern Territory**

In the Northern Territory approximately 20 questionnaires were hand delivered by Geoff Kenna.

#### Western Australia

In Western Australia Ian Cameron distributed over 90 questionnaires at preharvest field days held in the South West, Swan Valley, Geraldton and Carnarvon districts.

To familiarise growers with the project and encourage completion of the questionnaire, an overview of the project was presented at the Geraldton field day on 2 December 2003 by Mark Kristic, and at Carnarvon on 3 December 2003 by Peter Clingeleffer.

An extremely small number of completed questionnaires were received from Western Australia. This is probably due largely to the fact that varieties with poor fruitfulness are no longer grown in districts such as Carnarvon, where poor fruitfulness would otherwise be a problem. The approach in Western Australia has been to commercialise alternative varieties that are fruitful, instead of persisting with those varieties with fruitfulness problems. For example, Thompson Seedless is no longer grown in Carnarvon because of the poor fruitfulness problem.

#### General

In the absence of an industry mailing list, the questionnaire was also sent directly to a small number of interstate growers with whom the project leader already had established contact. In most cases this was done by email and the return rate of questionnaires from this group of growers was relatively high.

It was recognised that the questionnaire was generally limited to simple questions and that it was not practical to ask questions that required detailed or complex responses. It was important to ensure that the meaning of the question was clear so as to minimise the likelihood of the reader misinterpreting the question and providing an unintended response.

### (b) Regional forums

The regional industry forums were designed to gather more detailed information from tablegrape growers than was possible with the questionnaire.

The original plan was to hold industry forums only in those regions where the questionnaire responses indicated that poor fruitfulness was an issue. Hence, industry forums were not conducted in Western Australia.

Industry forums were held at St George, Emerald and Mundubbera (August 2003), which are the three major tablegrape production districts in Queensland. Industry forums were also held in Victoria at Robinvale and Mildura (June 2003).

The number of growers attending regional forums were:

Emerald	8
Mundubbera	6
St George	4
Mildura	30
Robinyale	8

Each forum was of approximately 2 hours duration. Privacy of information was again a major consideration in selecting the techniques used and the structure of the forums. To achieve privacy and hence let growers feel comfortable enough to divulge information, a combination of group and individual activities were employed.

An overview of the project, the purpose of the industry forum and the eventual benefits to the Australian tablegrape industry (and hence individual operators), was presented to encourage participation and cooperation.

At each forum there were several operators who attended anticipating that they would receive a seminar on all that is known about fruitfulness in Menindee Seedless, and how to manage vines to improve fruitfulness. This was particularly the case in Victoria and at one location in Queensland, where those who attended the forum were mostly the relatively new growers in the district. This was a further

demonstration of the need for a coordinated programme for the transfer of current knowledge on Menindee Seedless and information on the floral development cycle in grapevines.

Most responses during the forums were drawn from a combination of experience, observation or opinion. Quantitative records of vine performance or vine response to specific management practices trialled in the vineyard were rare.

Forums consisted of the following key sessions:

#### 1. Varieties.

The first exercise was for growers to nominate those varieties where poor fruitfulness can sometimes be an issue for them. The group was then asked to indicate the variety(ies) most affected by poor fruitfulness. Menindee Seedless was always nominated as the variety with the greatest fruitfulness problem, so the remaining activities of the forum were confined to Menindee Seedless.

#### 2. Climate

The impact of individual climatic factors (temperature, light, rain, winter cold) on fruitfulness was then considered. The forum group was broken up into smaller discussion groups that each worked on one climatic factor.

# 3. Vineyard management practices.

The objective of this section of the forum was to obtain specific and more detailed information on vineyard management practices than was possible with the questionnaire. Growers were each given a worksheet and requested to provide details of the timings and rates used for nutrition, GA and irrigation, and the resulting vine fruitfulness from these management regimes. Growers were also asked to indicate the relative fruitfulness at bud positions along the cane.

A group activity was designed to determine common management practices within industry and the perceived impact of these on fruitfulness. The vineyard practices considered included canopy management, pruning method, trellis design, Dormex® use and rootstock. The commonly used management options within each vineyard practice were listed on a large sheet. For each option growers were asked to indicate whether the impact on Menindee Seedless fruitfulness, based on their observation, had been 'positive', 'negative' or 'nil/unsure'.

### 4. Question and Answer.

A question and answer session followed to allow forum participants to make further comments or ask questions about things not already covered. Questions were mostly about the project, fruitfulness in grapevines, the most effective management practices for growing Menindee Seedless, and queries as to what were the comments at other forums.

# 5. Review and Summary.

Each regional forum concluded with a review and summary session. This session ascertained the importance of poor fruitfulness relative to all other issues facing the industry in that region, and provided an indication of whether or not growers considered the issue of vine fruitfulness warranted money being invested on R&D.

The potential contributing factors to poor fruitfulness had been dealt with separately and in isolation from each other, so growers were asked to select the three factors that they considered to have the biggest impact upon fruitfulness. The responses were pooled to give a ranking of the major issues perceived to influence tablegrape fruitfulness in that region.

# (c) Interviews.

Interviews were also conducted with a small number of individual operators who volunteered. This was most productive in obtaining specific information on the severity of the fruitfulness problem, and vineyard practices found to be effective in improving fruitfulness.

# B. Review of information by the project team, and future planning.

Following the regional industry forums, the project review group of David Oag (Qld), Peter Clingeleffer (Vic) and Mark Kristic (Vic) met to review all the information obtained from industry via the questionnaires, regional forums and interviews. This was combined with the limited scientific information available, primarily derived from winegrape research, to identify current gaps in the knowledge of factors influencing fruitfulness in Menindee Seedless.

A programme of RD&E activities was developed to improve our understanding of fruitfulness, and in particular the floral development of Menindee Seedless grown in subtropical environments.

#### RESULTS.

(a) Description of the problem/symptoms

The following descriptions are based on observations made in the field by the project leader and members of the project team.

The obvious symptom of poor fruitfulness is the lack of inflorescences. Failure to initiate an inflorescence is the primary cause of barren shoots, however, death of the floral primordium after initiation also leads to barren shoots.

Bud death and poor budburst indirectly contribute to poor bud fruitfulness. Initiation and development of the floral primordium may have occurred within the bud, but if the bud dies or does not burst then the result is also a lack of inflorescences on the vine.

Partially developed and undersized inflorescences also contribute to poor fruitfulness and yield potential. Partially developed floral structures indicate the process of floral development is incomplete. This may be due to insufficient time to complete floral development, and/or a disruption to the process. Described below are (i) the types of partially developed floral structures that have been observed in Menindee Seedless and (ii) other disruptions in the floral development process, along with suggested causal factors.



Figure 11. Fruitful tendril.

The fruitful tendril (Figure 11) is a partially developed inflorescence. The structure of the fruitful tendril indicates it has received the instruction to initiate but then failed to complete the process of floral development. Fruitful tendrils as a proportion of all inflorescences on the vine, varies between seasons. In Queensland's production districts fruitful tendrils can be a substantial proportion of the crop (up to 30%).

The events and factors that lead to development of a fruitful tendril are largely unknown. Are these structures initiated late in the season and then have insufficient time to complete development? Are there inadequate amounts or an imbalance in the endogenous plant growth regulators associated with floral development? If we can

understand what is happening and subsequently develop appropriate vineyard management practices to encourage complete floral development, it should be possible to convert a low fruit yield into a desirable crop of fully developed inflorescences.

**Undersized inflorescences** (Figure 12) occur in varying proportions and like fruitful tendrils can make up a substantial proportion of the total inflorescence number in some seasons. Small inflorescences become small bunches at harvest, which adversely impacts on fruit yield and fruit quality. Undersized inflorescences appear to result from poor branching and failure of the rachis to elongate. Thus it is likely to be conditions after budburst in the current season that determines the incidence of undersized inflorescences. Temperature, nutrient supply (both stored and current), root activity and endogenous plant growth



Figure 12. Small inflorescence.

regulators are all likely to have a role in inflorescence growth.



**Figure 13.** Floral primordium soon after budburst.

Death of the floral primordium occurs between budburst and flowering. The process is characterised by a small round floral structure approximately 2 - 4mm diameter (Figure 13) that fails to expand, and eventually falls off leaving no scar on the shoot. In subtropical areas the phenomenon may be extensive in some seasons. Death of the floral primordium differs from a fruitful tendril in that the shape of the floral structure prior to death suggests floral initiation was successful. It is expected that a bud containing this type of floral primordium would be rated as a fruitful bud during winter dormant bud dissections.

In most situations the growth of plant organs is governed by temperature and plant growth regulators (PGRs). It is therefore likely that both these factors play an important role in the incidence of floral primordium death. Other possible

contributing factors are the level of root activity, nutrient supply, failure of the vascular system to connect with that of the shoot, and competition with vigorously growing shoots.

Abscission of inflorescence branches occurs closer to flowering, on normally developed inflorescences. The phenomenon is a serious problem in the Carnarvon district in all varieties, where it is known as "bunch abortion" (Figure 14), but rarely seen in central and eastern Australia. It is associated with a check in growth and subsequent boron toxicity. Inactive roots during spring and associated PGR levels are possible contributing factors.



Figure 14. "Bunch abortion" ie abscission of inflorescence branches. (Photo Ian Cameron)

Preflowering flower shatter of Menindee Seedless has been observed in most production districts across Australia. Unopen flowers fall off in the two weeks leading up to the start of flowering, leaving almost no flowers on the inflorescence (Figure 15). Flower shatter is doubly frustrating as it is often the early, large inflorescences that are most affected. Possible causes may include PGR imbalances, insect damage, and nutrient flush (as a consequence of the high nitrogen levels that have been more commonly applied in recent years).



Figure 15. Preflowering flower shatter.



**Figure 16.** Normal inflorescence of Menindee Seedless.

The project team believes a major step toward achieving acceptable fruitfulness and yield in Menindee Seedless will be an understanding of how to manage the vines to ensure all floral structures are retained, and that they continue to develop fully into normal, well sized inflorescences (Figure 16).

# (b) Questionnaire

Completed questionnaires were grouped into regions to reflect environment and growing conditions. Hence, 'Central Qld' includes data from growers at Emerald and Charters Towers in Queensland, as well as at Carnarvon in Western Australia. 'NT' is data from growers at Ti Tree only. The 'Burnett' includes Mundubbera and Gayndah and surrounding area. 'SWQ' includes St George and surrounding area in south-west Queensland. The 'Sunraysia' includes Mildura, Robinvale and the NSW side of the Murray River.

For every anecdotal experience there is invariably another grower with the direct opposite experience. This makes it very difficult to establish relationships between vine performance and either the management practices used, or weather events.

The majority of growers indicated low fruitfulness is a problem (Question 6, data not presented). In the tropical regions almost all growers indicated low fruitfulness is a problem.

# Extent of the problem.

The problem is a significant one, with more than 60% of respondents across Australia unhappy with the fruitfulness of their Menindee Seedless vines. The proportion of unhappy growers and level of dissatisfaction is more pronounced in the tropical production districts across northern Australia (Figure 1). Of particular note is that all growers at Emerald, Charters Towers and Carnarvon are unhappy with the fruitfulness of Menindee Seedless.

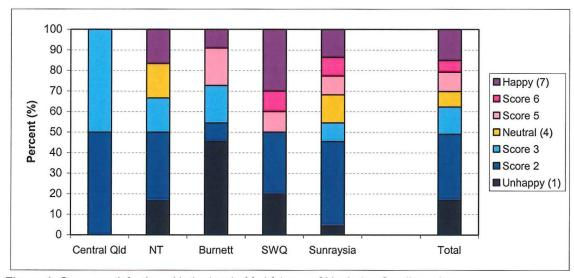


Figure 1. Grower satisfaction with the level of fruitfulness of Menindee Seedless vines.

Grower satisfaction with consistency of yield over the five seasons 1998/99 to 2002/03 is shown in Figure 2. Approximately 70% of growers are unhappy about the lack of consistency of yield from one season to the next. Again the level of dissatisfaction is more pronounced in the tropical tablegrape production regions of northern Australia.

The number of years during a five year period (1998/99 to 2002/03) when the actual yield was less than the desired yield is another way of indicating the level of poor fruitfulness. Growers were asked to indicate the number of seasons when the actual yield was less than the desired yield (Figure 3). Over 80% of growers across

Australia experienced two or more seasons in a five year period when the yield was less than desired.

In the tropical production districts (NT and Central Qld) all growers indicated the desired yield was not achieved in any of the five seasons. Only in the temperate regions did a small proportion of growers achieve desired yield in all five seasons.

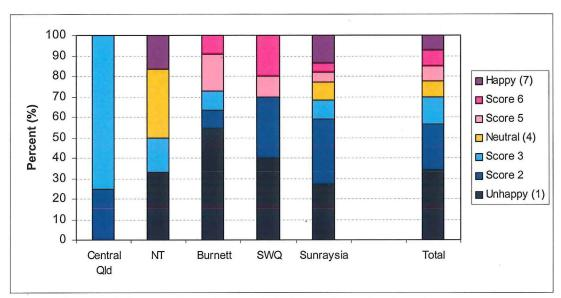
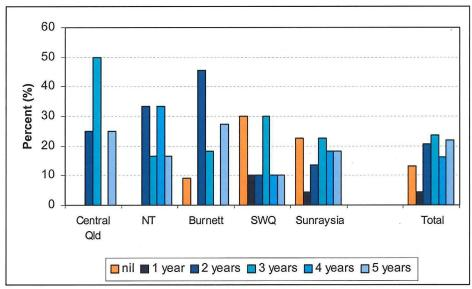


Figure 2. Grower satisfaction with consistency of yield of Menindee Seedless vines.



**Figure 3.** Number of seasons when yield was less than desired yield during the 5 seasons 1998/99 to 2002/03. Percent of respondents.

### Components of fruitfulness

The questionnaire (Appendix I) included statements about the possible contributing factors to poor yield and low fruitfulness in vines, and asked growers if they agreed or disagreed. More than 70% of growers Australia wide believe low fruitfulness is primarily due to a lack of inflorescences (Figure 4). Further, the level of agreement with this statement was fairly unequivocal. The NT was the only exception.

Approximately 50% of growers across Australia believed small inflorescence size prior to flowering is a primary contributing factor to poor yield (Figure 5).

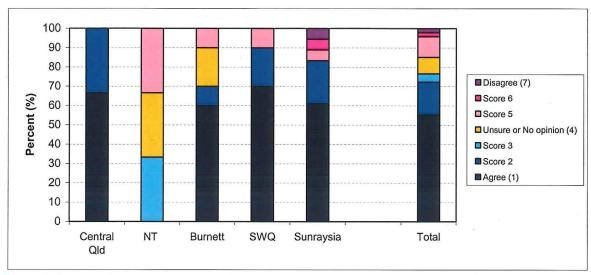
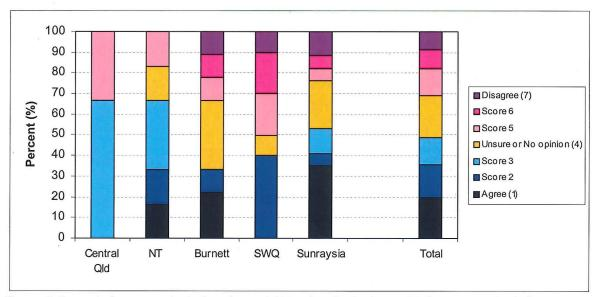


Figure 4. Percent of growers who believe "poor yield is primarily due to a lack of bunches".

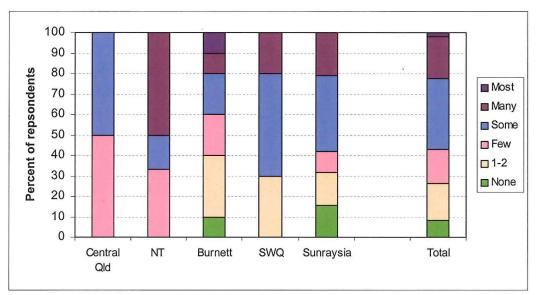


**Figure 5.** Percent of growers who believe "poor yield is primarily due to small inflorescence size before flowering".

A little less than half the individuals who answered Q9 (Appendix I) indicated they had noticed inflorescences (floral primordia) that failed to expand after budburst and would eventually die before flowering began (data not presented). Field observations by the project leader suggest this phenomenon is far more widespread than indicated by growers. The severity varies between seasons, and in bad seasons a significant proportion of bunches on the vine can be affected. The small size of the floral primordium makes it difficult to find amongst the foliage and most growers would not notice the condition unless shown.

The proportion of undersized inflorescences on a vine is important as it impacts upon the quantity of fruit at harvest. Grower assessment of the proportion of inflorescences on a vine that are undersized (ie lack the characteristic shape and size for Menindee Seedless) is shown in Figure 6. Clearly the proportion of undersized inflorescences can be substantial and appears to be a feature more prominent in Menindee

Seedless than other varieties. It is a little difficult to ascertain if the phenomenon is more pronounced in tropical environments.



**Figure 6.** Undersized inflorescences as a proportion of all bunches commonly observed on Menindee Seedless vines.

Bunch thinning is not normally carried out in the subtropical production districts across northern Australia, as was reflected in answers to Q11 of the questionnaire. Presumably this is because there is less than the desired number of bunches on the vine and all bunches are retained for a economic yield. Thinning is performed only in the more temperate regions, and only by a minority of growers.

In all districts it is only a minority of growers that carry out bunch trimming, presumably because most bunches are not large and fruit set on the tail is good. The small bunch size is also supported by responses to questions 8 and 10.

The desired number of bunches per vine (Table 1) averages in the low 20's for production districts in the tropics, compared to the low 30's in temperate production districts.

Table 1. Desired average bunch number per vine of Menindee Seedless.

	Bunch Number				
Region	Average	Range			
Central Qld	23	16 - 30			
NT	23	10 - 30			
Burnett	22	10 - 30			
SWQ	32	24 - 40			
Sunraysia	30	10 - 50			

The incidence of several scenarios, all of which can potentially contribute to poor fruitfulness and low yield, is shown in Table 2. Growers were asked (Q13) to indicate if the particular problem or scenario had occurred in at least two seasons over a period of five seasons.

Table 2. The incidence of problems contributing to poor fruitfulness and low yield in Menindee Seedless, as a percentage of respondents.

	Uneven budburst	Bud death	Low % budburst	Low shoot nos	Apical dominance	Barren shoots	Undersized inflorescence	The second secon	Inflorescence death	Preflowering flower shatter
Central Qld	80	60	80	60	60	40	80	100	60	0
NT	100	20	20	20	20	20	40	0	20	20
Burnett	50	25	38	13	25	75	38	13	25	50
SWQ	33	11	11	0	22	67	44	0	11	22
Sunraysia	82	55	50	18	5	32	23	9	0	23
Tota	69	39	41	18	18	45	37	16	14	24

Three scenarios that commonly occur and are perceived to have the greatest impact on poor fruitfulness and low yield, are (i) low percent budburst, (ii) large number of barren shoots and (iii) high proportion of undersized inflorescences. There are a few problems that appear to have local importance. Bud death is widespread in the Sunraysia and consequently contributes to reduced fruitfulness and yield of vines. Inflorescence death is important in Carnarvon (WA) but rarely occurs in other production districts around Australia.

Comments on the problems contributing to poor fruitfulness and low yield in Menindee Seedless (Table 2) are as follows:

# Uneven budburst

- high proportion of respondents in all regions
- probably due to Dormex® not used (Sunraysia) or inferior budburst management in the more tropical regions
- possibly associated with poor vine nutrient reserves and weather conditions during dormancy

#### Bud death

- high proportion likely to be associated with widespread use of GA in Sunraysia
- GA use in other districts less common, but increasingly being used.
- shading is a possible cause associated with some trellis designs (eg sloping T) and shoot numbers (note few respondents indicating low shoot numbers as a problem)
- has been observed in Qld production districts by project leader; occurs after Dormex® application, particularly where Dormex® is applied early; not recognised by many growers as bud death is invariably included as low percent budburst.

# Low percent budburst:

- significant issue in most districts
- associated with Dormex® use and the management of budburst in tropical regions (eg wetting agents, soil moisture, nutrient reserves, winter seasonal temperatures)
- appears to be a major contributing factor to low fruitfulness

#### Low shoot numbers:

- · generally not considered an issue or contributing factor
- a naturally open canopy means there is no need to shoot thin and there is improved light penetration for floral initiation.

# Apical dominance:

- not considered a problem by most growers
- perhaps more common in the tropical regions
- possible effect of apical dominance is competition between sinks within the plant, and elevated levels of some hormones
- apical dominance does not necessarily indicate if there is excessive vegetative growth or a shaded canopy

# Barren shoots (ie lack of bunches):

- common problem in all production regions both tropical and temperate environments
- · another of the major contributing factors to low fruitfulness in vines

# Small inflorescences:

- common in all regions and environments
- the impact of small inflorescences is lower fruit yield at harvest
- a major component of reduced fruitfulness and poor vine performance

# Inflorescence abscission:

- the floral primordium fails to expand after budburst and eventually falls off before flowering
- low level of occurrence indicated by respondents
- high incidence in Central Queensland suggests the problem may be more common in tropical environments
- phenomenon is likely to be more common than indicated, as it is difficult to detect and easily missed
- the effect on fruitfulness and yield could well be far greater than previously anticipated.

### Inflorescence death:

- partial or complete death of normally expanded inflorescence prior to flowering
- occurrence is not common
- appears to be more prevalent in tropical regions
- is perhaps a localised problem (note that Central Queensland includes Carnarvon, WA respondents)

### Flower shatter:

- low to moderate occurrence
- appears more common in temperate regions
- does not occur every season
- · impact can be considerable,
- the affected bunches are usually large inflorescences and often the early inflorescences on the vine
- loss of flowers is invariably near 100%
- causes are unknown and could include plant growth regulator imbalances, insect damage, nutrient flush
- has the potential to be a significant issue.

Growers were asked to indicate the relative impact of key vineyard resources (management, climate, budwood source, rootstock, soil) on vine fruitfulness (Figure 7). The majority of respondents in all districts indicated vineyard management had the greatest impact on fruitfulness. Climate and rootstock were equally the second most important resource factors for growers in all districts. In the Sunraysia, most growers were very clear about the substantial impact rootstocks have on fruitfulness. This is perhaps because of the greater number of years' experience Sunraysia growers have of using rootstocks with Menindee Seedless, and the longer lag time before the full effects of rootstocks become apparent. In all districts around Australia, soil was considered to have the least impact on fruitfulness.

Grower opinions on budwood source were mixed, and a large proportion of growers were unsure of the impact of budwood source on fruitfulness. Planting material has the potential to significantly impact on fruitfulness and vine performance, as evidenced with wine grapes and other crops. This is particularly so where virus contamination is involved. Anecdotal evidence from a few growers who have had experience with the different performance of Menindee Seedless vines from different sources, supports the view that budwood source can affect vine fruitfulness.

The 10% to 15% of growers (30% for budwood source) who were 'unsure' of the impact of each resource upon vine fruitfulness, suggests a lack of understanding of the factors governing floral initiation and inflorescence development in Menindee Seedless.

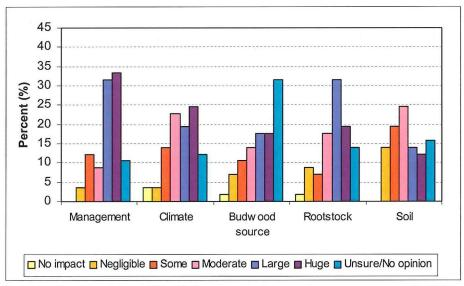


Figure 7. Grower opinion of the relative impact of vineyard resources on vine fruitfulness.

Vineyard management was divided up into individual operations/practices to specifically determine those that were considered by growers to have the greatest impact on fruitfulness (Appendix 1,Q16). Of these, growers considered vine nutrition to have the greatest impact on Menindee Seedless fruitfulness (Figure 8). Water and canopy management were equally considered to have the next greatest impact on fruitfulness (Figure 8).

Approximately 40% of growers believed trellis design had either a 'large' or a 'huge' impact on fruitfulness. A similar proportion of growers believed GA sprays significantly affect fruitfulness. The question did not ask for a directional answer, hence the 'huge' impact on fruitfulness indicated by growers could equally be positive or negative.

It is unclear if growers were referring to bud fruitfulness or in fact fruit quality (ie berry size) when responding to the question on GA sprays. The use of GA has been rare until recent years because of the possibility of disrupting floral initiation and reducing bud fruitfulness. The application of GA to increase berry size has become more common over the last two or three seasons, however, the effect on bud fruitfulness has not been documented.

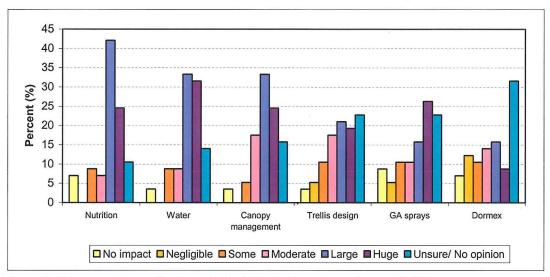


Figure 8. Grower opinion on the impact of individual vineyard practices on fruitfulness.

A relatively high proportion of growers had 'no opinion' or were 'unsure' of the likely impact of individual vineyard practices on fruitfulness. This indicates that growers are potentially making poor choices and decisions in the vineyard, leading to costly effects on productivity.

The 30% of growers who had 'no opinion' or were 'unsure' of the effect of Dormex® on fruitfulness are likely from the Sunraysia, where few growers in the Sunraysia use Dormex® on Menindee Seedless.

Sunlight was considered by growers to be the most important climatic factor influencing fruitfulness (Figure 9), with over 40% of growers rating the impact on fruitfulness as either 'large' or 'huge'.

Temperature is believed to have a substantial impact on fruitfulness. However, it is not apparent whether this is high temperature stress during floral initiation, or cool spring temperatures leading to abscission of the floral primordium and/or poor growth of the inflorescence.

Rain was not considered to be important amongst the climatic factors. It is the one climatic factor that can be simulated to some extent by irrigation management.

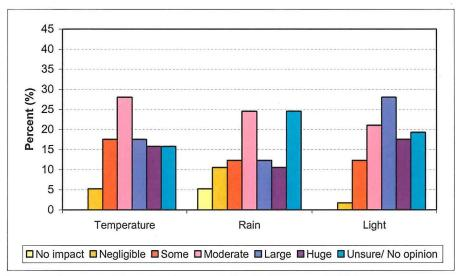


Figure 9. Grower opinion of the impact of climatic factors on fruitfulness.

# (c) Regional forums.

The purpose of the regional forums was to expand on the questionnaire responses by gathering more detailed and specific information about the same factors included in the questionnaire.

Whilst there was a two-way exchange of information that presented new information to both the growers and project team, the desired level of detail and specifics sought was not achieved. This was attributed to of some growers being unwilling to disclose the information, whilst other growers simply did not have the specific information to answer the questions.

Certainly information that an individual has but their neighbour does not have can translate into a commercial advantage, although usually only for a short term. However, often such a perceived commercial advantage is of little benefit to the individual and not in the longer term interests of both the individual and the industry. For example, where the broader consumer population becomes disenchanted with the industry's product because the majority of individuals produce inferior quality to what the market expects. Such a scenario is more pronounced in a period of oversupply.

As an industry, including the service organisations assisting the tablegrape industry, we need to ask ourselves how can we obtain the desired level of detailed, accurate information in future scoping projects.

Whilst the forum activities and questions requested a directional response, the information provided was not directional and/or did not indicate the magnitude of the impact on fruitfulness. Consequently the information is a synopsis of the management practices currently used by Menindee Seedless growers across Australia.

Information obtained at the regional forums is summarised below.

#### Liaht

Growers generally are aware of the long established understanding that sunlight is an important factor for floral initiation, but are unclear how this specifically applies to Menindee Seedless or to subtropical environments. There were examples of contradictory statements from growers about the growth stages when light was important. The importance of sunlight for floral initiation in Menindee Seedless, particularly in subtropical environments, is unknown. Specifically, the critical sunlight levels (minimum required, optimum, excessive), receptive organ(s) (bud, adjacent leaf or foliage) requiring sunlight exposure, and the critical growth stages and duration of light levels are not known for Menindee Seedless.

# Trellis types

The two trellis types used by most growers in all districts are the sloping T and the Y trellis. If other trellis designs (eg diamond, link, gable) that have V shape separation of foliage are also grouped with the Y trellis, the use of these two trellis types over other trellises is even more apparent and significant.

Comments from the group at Robinvale highlighted the shading problems and poor quality of canes associated with the sloping T trellis (see Appendix 2 for details). Clearly this trellis design is not ideal for Menindee Seedless, at least in a temperate environment.

# Canopy management

Feedback to the questionnaire clearly indicated that canopy management was considered by growers to have a substantial impact on fruitfulness. In the regional forums canopy management was broken down into specific practices, namely leaf removal, shoot removal, summer hedging and use of moveable foliage wires.

The practices of leaf removal, shoot removal and summer hedging were common amongst those growers of Menindee Seedless attending the forums. It could not be ascertained from grower responses whether these practices were used to improve floral initiation and fruitfulness, manage vine growth or for some other reason. The use of moveable foliage wires to separate the foliage and open the canopy was rare. Again, none of the forum participants was able to indicate the impact of each canopy management practice on fruitfulness of Menindee Seedless.

**Table 3.** The use of canopy management practices by forum participants.

Canopy management practice	Sunraysia (temperate)	Queensland (subtropical)
Leaf removal	8	3
Shoot removal	12	5
Summer hedging	11	3
Moveable foliage wires	3	0

# **Dormex®**

Growers were asked in a group activity to indicate the concentration of Dormex® used, the time of application relative to natural budburst and whether there was a positive or negative effect on fruitfulness. Whilst concentration and time of application details were provided, few growers indicated the impact of Dormex® on fruitfulness and vine performance.

The outstanding features of Dormex® use by growers of Menindee Seedless were: Sunraysia:

- most growers do not use Dormex®
- when used, Dormex® was applied at concentrations up to 3.5% for natural budburst

#### Queensland:

- most growers in Queensland use Dormex®
- most growers use concentrations >3.5%
- applications were timed to promote budburst 2 to 4 weeks before natural budburst
- applications to promote budburst 6 weeks before natural budburst led to lower fruitfulness

All the direct and indirect effects of Dormex® on vine fruitfulness, floral initiation and survival of floral primordia have not been determined. From discussions in the regional forums it is clear most growers do not fully understand the impact of Dormex® on vine physiology and productivity, and hence are unable to adjust their Dormex® management practices to maximise vine fruitfulness.

### Temperature

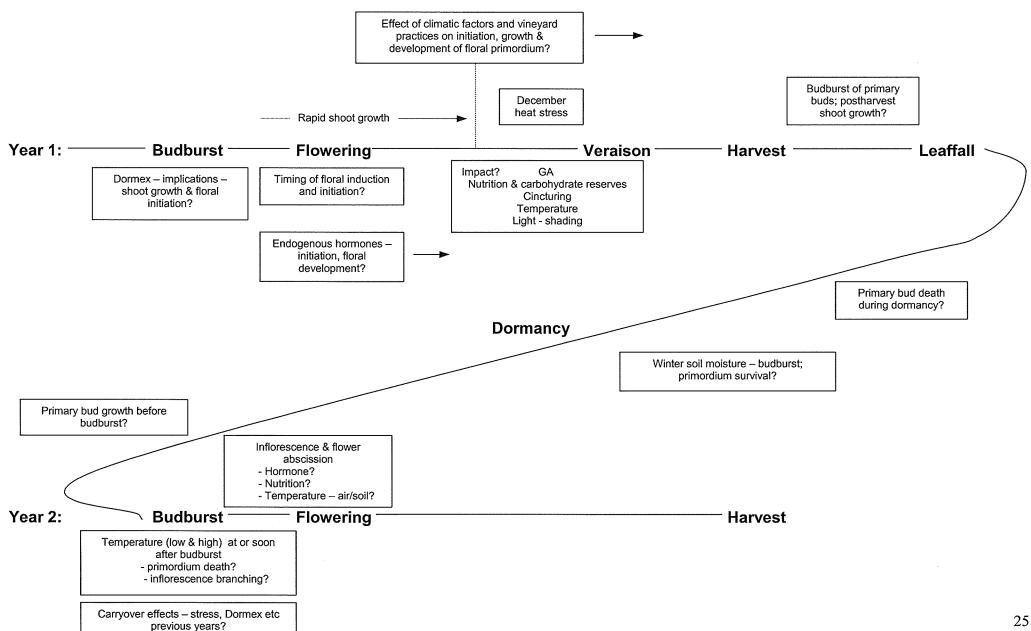
As with sunlight, there was some contradiction between forum participants on the effects of high temperature on bud fruitfulness. The difference in opinion may have been based on location, with growers in the Sunraysia indicating no adverse affects of high temperature.

The statement "42°C for 2 weeks after flowering did not adversely affect bud fruitfulness" suggests that some growers currently misunderstand the available scientific knowledge and the effect of temperature on floral initiation and vine fruitfulness. Alternatively this observation may indicate that the effect of temperature on fruitfulness of Menindee Seedless is different to that in other varieties.

Following the industry consultation activities, project team members Peter Clingeleffer, Mark Kristic and David Oag conducted a review of the information obtained. Gaps in current knowledge and critical times in the annual floral cycle were identified and are represented in Figure 10. This became the basis for developing a proposed RD&E strategy (Table 4).

# Figure 10. Annual Cycle of Floral Development in Grape Vines

Possible points of disruption in floral initiation and development in Menindee Seedless



### **DISCUSSION**

The following discussion of the problem of poor fruitfulness within the Australian tablegrape industry relates to the variety Menindee Seedless. The suggested RD&E Strategies and Investment Plan (Table 4) has been designed specifically for Menindee Seedless, however the strategies would be equally applicable to the mild fruitfulness problem that occurs in Crimson Seedless.

### The fruitfulness problem

The definition of fruitfulness as the number of inflorescences on the vine before flowering and before crop load adjustment, has been used in this scoping study. An inflorescence is any structure with a minimum number of flowers, and hence includes undersized inflorescences and fruitful tendrils. Thus fruitfulness is a combination of bunch number and inflorescence size.

Poor fruitfulness in Menindee Seedless is more than just a low number of bunches resulting from inadequate floral initiation. It also includes the survival of the floral primordium within the bud through to budburst the following season, as well as the survival and continued growth of the inflorescence from budburst to flowering. Further, bud death and percentage budburst both have an indirect effect on the number of inflorescences on the vine at flowering. Factors contributing to low bunch number include poor floral initiation, bud death, poor budburst and death of the floral primordium after budburst.

Small inflorescences and partially developed floral structures are another component of poor fruitfulness and low yield potential. These types of floral structures appear to be associated with either insufficient time in the previous season to complete floral development, or indicate a disruption to the floral development process. Factors contributing to inadequate inflorescence size include low flower numbers, failure of rachis to elongate and branch, abscission of branches on the inflorescence and preflowering flower shatter.

Vine fruitfulness is also reduced by bud death. Early applications of Dormex® to vines of Perlette grown in the Coachella Valley led to bud death and lower vine fruitfulness (Dokoozlian, pers. comm.). Bud death occurred after Dormex® application and the external appearance of the bud remained normal until well after budburst. It is unknown if Menindee Seedless responds in the same way when grown in the subtropical production districts across northern Australia.

Growers in the Mundubbera and St George GoGrape groups have for some years conducted dormant bud inspections to determine the level of fruitfulness. Each year bud mite can be found to some extent inside a number of buds. Invariably several of the buds with bud mite will be dead, however a causal relationship has not been established.

Dead buds with no bud mite have also been detected in the dormant bud inspections. Exactly when these buds died (pre or post leaffall) is unclear. These buds appear normal during winter and are difficult to differentiate from healthy buds at pruning. Possible causes of bud death include shading or GA applied in the previous season, and low soil moisture during the winter.

Reports from several growers provide strong evidence of differences in vine fruitfulness between vines sourced from different supplies. This raises questions as to what is the potential fruitfulness of existing Menindee Seedless vines, and whether

the potential fruitfulness is the same for all vines or differs between sources of planting material.

Substantiating any differences in vine performance associated with the source of planting material would be useful in (i) deciding whether or not to persist with existing vines, and (ii) determining the scope to improve the fruitfulness of Menindee Seedless vines. In addition, material of the variety Sugraone is now available in Australia, although access is restricted to growers licensed by Sun World.

### Develop effective management practices

To develop successful management practices for improving the fruitfulness of Menindee Seedless, it is first necessary to establish the timing of floral initiation and the key critical periods in the floral cycle. The second step is to establish the major causal factors that govern initiation, inflorescence development and survival. From this it will become apparent which steps in the floral cycle can be manipulated through vine management, and when to apply these management practices.

The first two steps require scientific research. The final step to develop effective management practices can be largely and cost effectively addressed through grower industry groups such as GoGrape and Grape Cheque.

Many growers try different vineyard practices to solve the fruitfulness problem, but fail to get a clear answer because the observations and recordings of vine performance are insufficient or too broad. In addition, these trials may be inappropriately designed to meet the desired objective, lack the rigour necessary to achieve reliable and repeatable answers, or observations may be *ad hoc*. Growers often lack the training to appropriately interpret any results obtained or fully understand their implications. Scientific input and direction from a viticulturist would capitalise on the effort individual growers are currently spending on trying to resolve the fruitfulness problem in Menindee Seedless.

Light, temperature, nutrition, water stress and daylength are all factors that affect the formation of the inflorescence primordium. The impact of each of these inputs the on fruitfulness is not necessarily the same for all tablegrape varieties. Similarly, the effect of each on the fruitfulness of Menindee Seedless is not known. This understanding is necessary to identify which are the most important factors driving floral initiation and development of the floral primordium, and hence should be manipulated through vineyard management practices.

The management practices that, from grower feedback and limited fieldwork, appear to have substantial impacts upon vine fruitfulness are:

# Dormex®

- essential for tablegrape production in regions with warm winters
- directly affects budburst and bud death
- indirectly affects floral initiation and survival of floral primordium after budburst

#### Nutrition

- fertiliser rates have generally been decreasing over the last ten years
- growers have now started to reverse this approach, and use higher rates of fertiliser. Early signs are suggesting higher fruitfulness.
- Sun World licensed growers in Australia have recently been advised to use very high nutrient rates, particularly nitrogen

#### Water

• work within the GoGrape groups indicates maintaining soil moisture during the postharvest and winter periods increases vine fruitfulness

### Cincturing

recent work within the GoGrape groups indicates cincturing increases bud fruitfulness

# Gibberellic acid sprays (GA)

- increasingly being used but there is no quantified information regarding effects on bud fruitfulness in the following season
- becoming a commercial imperative for acceptable fruit quality in the market (larger berry size)
- potential risks associated with use, as Menindee Seedless appears to be a variety sensitive to GA

Future work in developing effective management practices to maximise vine fruitfulness should primarily concentrate on these practices.

Dormex® may have an impact upon floral initiation. Early application of Dormex® advances the time of budburst. The newly developing buds on the current season shoots then go through floral initiation at an earlier calendar date than would occur following natural budbreak. Low temperatures at this time would likely have an adverse effect on floral initiation. Dormex® use could also affect survival of the floral primordium when early budbreak leads to early season shoot growth that coincides with relatively cold temperatures.

There is very little definitive, scientifically based information available on growing Menindee Seedless and managing fruitfulness, floral initiation and floral development. Several small projects have generated some interesting information on the floral cycle of Menindee Seedless, and have considered key potential critical times (FR01002), and management practices for improving fruitfulness (FR01019 - GoGrape). Both projects have indicated where to concentrate future R&D effort, more so than provide detailed answers on how to manage the poor fruitfulness problem.

Sun World is providing information and advice on how to grow Menindee Seedless, and appears committed to continuing this service. In the last 12 months Sun World has substantially increased the number of growers signed up to its group. This is a closed group with the information not available to individuals outside the group. Of significance, the information provided is from experience gained from other countries and growing environments, and is not directly applicable to conditions in Australia. The Sun World representative in Australia recently acknowledged they do not have all the answers on how to manage Menindee Seedless successfully under Australian growing conditions.

The segregation of Menindee Seedless growers into separate groups creates the possibility that some sections of the industry will take on improved technology and progress faster than others. Individual business competitiveness is part of a free market economy, but needs to be balanced against the potential ramifications for the industry and hence all growers. Where non-uniform advances in fruit quality occur between grower groups and the disparity leads to customer dissatisfaction with the inconsistency of the product, it is likely to be to the detriment of all growers of

Menindee Seedless. Examples of this scenario have been occurred as recently as the 2004/05 season.

# Grower knowledge and information transfer

There is a need to improve growers' understanding of the cycle of floral initiation and development, along with the factors known to influence fruitfulness both positively and negatively. The effective manipulation of fruitfulness through the targeted application of vineyard management practices can only be achieved with such knowledge. Significant gaps and weaknesses in the current knowledge base of tablegrape growers became evident during this study.

There will also be a need in future for a single coordinated effort to collate, interpret and disseminate to Australian growers all the information available on managing the fruitfulness of Menindee Seedless. This will include finding and accessing information available from overseas. Such an activity will require a small budget and could be an adjunct to one of the larger RD&E projects within strategies 1 or 2 (Table 4).

#### Alternative varieties

A new early maturing white seedless variety that is fruitful in subtropical environments must be a high priority within the national tablegrape breeding project (TG03008). However, breeding is a long term strategy and a suitable alternative to Menindee Seedless may take years to develop and make available to industry.

Therefore, the concurrent evaluation and development of new varieties recently available in Australia is an equally important imperative. New varieties from other breeding programmes offer the possibility of finding a suitable alternative in the more immediate future, as they only require testing for suitability to local growing conditions. This effort should not be confined simply to early white seedless varieties, but include all grape types that have some market appeal. The new varieties recently available in Australia include several that are public domain.

A cost effective way for evaluating new varieties is to use grower groups with support from researchers (eg GoGrape, Grape Cheque). Such an approach has been particularly successful in Western Australia in the development and rapid industry adoption of a new variety.

#### Financial information

Provision of realistic financial information would greatly assist and enable many growers to make an informed choice on whether or not to continue growing Menindee Seedless. Approximately 40% of growers who completed the questionnaire indicated an intention to remove at least some of their Menindee Seedless vines if the fruitfulness problem could not be "solved".

Many growers have been distracted by the relatively high price per carton historically paid for Menindee Seedless, and therefore not focused on the gross income, cost of production and profit per hectare. Financial analysis of existing and alternative price and cost of production scenarios would be beneficial to determine the economic viability of individual growers and the industry as a whole.

Information on the rate of return on investment for growing Menindee Seedless and how this would change with changes in fruitfulness, yield or price is the type of information beyond the capabilities of many growers. The threshold level of fruitfulness required for a return to a reasonable profit level is important baseline information for individual growers to plan their business, and for the industry to plan it's level of commitment to resolving the Menindee Seedless fruitfulness problem. A

cost-benefit analyses of real situations would be most useful in assisting individual growers in deciding whether to continue growing Menindee Seedless or switch to another variety.

#### Conclusion

Menindee Seedless is an important variety in the early maturing production districts across subtropical northern Australia. The variety is grown in almost every country that has an early ripening, subtropical tablegrape industry. In every instance, poor fruitfulness is the major problem with the variety Menindee Seedless. Despite this, the only country that has a significant research effort on fruitfulness is Brazil. Growers in every other country are left to struggle and manage the problem as best they can. Consequently, Australian tablegrape growers will not be able to rely on another country to undertake the necessary research to develop a solution to the fruitfulness problem, nor subsequently make that information available to us.

#### **RECOMMENDATIONS**

The Australian Table Grape Association (ATGA) and Table Grape Industry Advisory Committee (IAC) within Horticulture Australia Ltd. accept the RD&E Strategies and Investment Plan.

Table 4. RD&E STRATEGIES and INVESTMENT PLAN

	Strategy	Actions	Timeframe	Budget <sup>1</sup> (\$/yr)
1	Establish the timing of floral initiation and the key times in the floral cycle of Menindee Seedless, particularly in subtropical environments.	<ul> <li>Quantify the period of floral initiation.</li> <li>Determine times when fruit bud development is disrupted.</li> <li>Determine causal factors of disruption of floral development, and threshold levels eg. temperature, nutrient reserves, endogenous plant hormones, light.</li> </ul>	2005 - 2008	\$50,000
2	Establish effective management practices to maximise fruitfulness of Menindee Seedless.	<ul> <li>Dormex®</li> <li>Nutrient and carbohydrate levels.</li> <li>Cincturing.</li> <li>Soil moisture.</li> <li>GA and other growth regulators.</li> <li>Canopy management.</li> <li>Utilise regional grower development groups.</li> </ul>	2006 - ongoing	\$30,000 \$20,000
3	Information transfer	<ul> <li>Review and collate advances in knowledge (particularly in subtropical environments, including overseas).</li> <li>Provide information and training to growers.</li> <li>Utilise regional grower development groups</li> </ul>	2005 - 2009	\$5000
4	Cost benefit analysis of options available to growers of Menindee Seedless.	<ul> <li>Calculate the costs and returns for common scenarios within the industry.</li> <li>Provide financial information on options available.</li> <li>Establish relative genetic potential of Menindee Seedless.</li> </ul>	2007 - 2008	\$25,000
5	Alternative varieties	<ul> <li>Breed superior varieties to replace Menindee Seedless.</li> <li>Evaluate and develop early, white seedless varieties from overseas.</li> </ul>	2005 - ongoing	Breeding - see national breeding project. \$15,000

<sup>1.</sup> Budget is indicative only.

# **APPENDIX 1.**

Name:

# Fruitfulness Questionnaire

Address:	
Town:	Postcode:
Tel.:	T obteout.
Fax.:	
Email:	
State:	

Total area of vines:

**Varieties grown:** (Please tick the varieties you grow and insert the variety name of other varieties grown but not listed)

Calmeria	Muscat Hamburg	Superior Seedless
Cardinal	Purple Cornichon	
Crimson Seedless	Ralli Seedless	
Dawn Seedless	Red Globe	
Flame Seedless	Ribier	
Menindee Seedless	Thompson Seedless	

Horticulture Australia Ltd in conjunction with the Australian Table Grape Association has commissioned a scoping project on fruitfulness in tablegrapes. The primary purpose of the project is to ascertain how severe is the problem of low fruitfulness, what varieties are affected and in which regions the problem occurs. The information obtained from growers across Australia, through this questionnaire and a series of regional forums, will be used to develop an R&D programme of projects for future research. This will assist industry in allocating funding to projects designed to resolve the problem of low fruitfulness.

The information you provide will remain **confidential**. Only pooled information will be published.

# Meaning of fruitfulness.

Fruitfulness refers to the size of inflorescences and number of inflorescences on a vine.

An inflorescence is any structure with a number of flowers or florets (unopened flowers). This becomes a bunch with berries after flowering.

Fruitfulness is the number and size of inflorescences after budburst. Yield is the number of bunches harvested.

Please confine your answers to the performance of mature cropping vines only. Do not include information for young vines that have not yet reached mature crop loads. Information on vine fruitfulness is sought for the last 5 seasons - (1998/99 to 2002/03 seasons).

# Section A. Extent of Problem.

Q1. Have you been happy with the **level** of fruitfulness of your vines over the last 5 seasons? (*Please circle number*)

	Unhappy	nhappy Neutral					Happy	
Crimson Seedless	1	2	3	4	5	6	7	
Flame Seedless	1	2	3	4	5	6	7	
Menindee Seedless	1	2	3	4	5	6	7	
Superior Seedless	1	2	3	4	5	6	7	
Thompson Seedless	1	2	3	4	5	6	7	
Other varieties	1	2	3	4	5	6	7	
	1	2	3	4	5	6	7	

Q2. Have you been happy with the **consistency** of fruitfulness over the last 5 seasons? (*Please circle number*)

	Unhappy			Neutral			Нарру
Crimson Seedless	1	2	3	4	5	6	7
Flame Seedless	1	2	3	4	5	6	7
Menindee Seedless	1	2	3	4	5	6	7
Superior Seedless	1	2	3	4	5	6	7
Thompson Seedless	1	2	3	4	5	6	7
Other varieties	1	2	3	4	5	6	7
	1	2	3	4	5	6	7

Q3. Over the last 5 seasons (1998/99 to 2002/03) how many seasons has the harvested yield been below the desired yield? (Please circle number)

		Nı	umber of	seasons		
Crimson Seedless	0	1	2	3	4	5
Flame Seedless	0	1	2	3	4	5
Menindee Seedless	0	1	2	3	4	5
Superior Seedless	0	1	2	3	4	5
Thompson Seedless	0	1	2	3	4	5
Other varieties	0	1	2	3	4	5
	0	1	2	3	4	5

For Questions 4 & 5, please provide details for the varieties listed plus any other varieties you grow that have a low fruitfulness problem. Insert harvested fruit yield as either kg/vine or boxes (10kg)/ha

Q4. What was the **worst** year for fruitfulness in the last 5 seasons? Please provide preflowering bunch counts and/or the fruit yield harvested. (Do not include low yields that were due to other factors eg. rain)

Variety	Season	Preflowering bunch numbers	Yie	eld
		(bunches/vine)	kg/vine	10kg boxes/ha
Example variety	2001/02			2800
Crimson Seedless				
Flame Seedless				
Menindee Seedless				8
Superior Seedless			91	
Thompson Seedless				7
Other				
Other				

Q5. What was the **most** fruitful year in the last 5 seasons? Please provide preflowering bunch counts and/or the fruit yield harvested.

Variety	Season	Preflowering bunch numbers	Yie	eld
		(bunches/vine)	kg/vine	10kg boxes/ha
Example variety	2001/02			2800
Crimson Seedless				
Flame Seedless				
Menindee Seedless				
Superior Seedless				
Thompson Seedless				
Other				
Other				

Q6. Do you	consider l	low fruitfulness	to be	e an issue in any of the varieties you grow?	,
Yes		No		If No, go to Q19	

# Section B. Key components of fruitfulness.

Please indicate your level of agreement to the statements in Q7 & Q8, for each of the varieties you grow. (Please circle)

Q7. "Poor yield is primarily due to a lack of bunches"

	Strongly			Unsure or			Strongly
	agree			No opinion			disagree
Crimson Seedless	1	2	3	4	5	6	7
Flame Seedless	1	2	3	4 .	5	6	7
Menindee Seedless	1	2	3	4	5	6	7
Superior Seedless	1	2	3	4	5	6	7
Thompson Seedless	1	2	3	4	5	6	7
Other varieties (Please sp	pecify)						
	1	2	3	4	5	6	7
	1	2	3	4	5	6	7

Q8. "Poor yield is primarily due to small inflorescence size (before flowering)"

	Strongly agree			Unsure or No opinion			Strongly disagree
Crimson Seedless	1	2	3	4	5	6	7
Flame Seedless	1	2	3	4	5	6	7
Menindee Seedless	1	2	3	4	5	6	7
Superior Seedless	1	2	3	4	5	6	7
Thompson Seedless	1	2	3	4	5	6	7
Other varieties (Please sp	pecify)						
	1	2	3	4	5	6	7
	1	2	3	4	5	6	7

Yes	No					
Crimson Seedless						
Flame Seedless						
Menindee Seedless						
Superior Seedless						
Thompson Seedless						
Other varieties						
Q10. On average, w (ie lack the characte with berries. (Please to the character)	eristic sha		e for the v			
		Odd 1 01				
Crimson Seedless						
Flame Seedless						
Menindee Seedless	. 🗆					
Superior Seedless			Ц			П
TOI O 11						
	pecify)					
Other varieties (Please sp	do you ha	ave to bun	ch thin or	bunch trim	_ □ ? Please in	
	do you ha	ave to bun	ch thin or ow that have	bunch trim  poor fruitfuln  E	? Please in ess.	□  idicate for the
Other varieties (Please sp	do you ha	ave to bun	ch thin or ow that have	bunch trim  poor fruitfuln  E	? Please in ess.  Bunch Trim	adicate for the
Other varieties (Please sp	do you ha	ave to bun tities you gro Bunch' Yes	ch thin or ow that have Thin No	bunch trim poor fruitfuln E Y	? Please in ness. Bunch Trim	adicate for the
Other varieties (Please sp	do you ha	ave to bun	ch thin or ow that have	bunch trim  poor fruitfuln  E	? Please in aess.  Bunch Trim Yes N	adicate for the
Other varieties (Please sp	do you ha	ave to bun tities you gro Bunch' Yes	ch thin or ow that have	bunch trim poor fruitfuln E Y	? Please in ness. Bunch Trim	adicate for the
Other varieties (Please sp	do you ha	ave to bun tities you gro Bunch' Yes	ch thin or ow that have	bunch trim poor fruitfuln E Y	? Please in aess.  Bunch Trim Yes N	adicate for the
Other varieties (Please sp	do you ha	ave to bun tities you gro Bunch' Yes	ch thin or ow that have	bunch trim poor fruitfuln E Y	? Please in aess.  Bunch Trim Yes N	adicate for the
Other varieties (Please sp	do you ha	ave to bun tities you gro Bunch' Yes	ch thin or ow that have	bunch trim poor fruitfuln E Y	? Please in aess.  Bunch Trim Yes N	adicate for the
Other varieties (Please sp	do you ha	ave to bun tities you gro Bunch' Yes	ch thin or we that have	bunch trim poor fruitfuln E Y	? Please in aess.  Bunch Trim Yes N	adicate for the
Other varieties (Please sp	do you ha	ave to bun ties you gro Bunch' Yes	ch thin or ow that have	bunch trim  poor fruitfuln  Y  C  C  C  C  C  C  C  C  C  C  C  C	? Please in ness.  Bunch Trim Yes N	adicate for the
Other varieties (Please sp	do you ha	ave to bun ties you gro Bunch' Yes	ch thin or ow that have Thin No  ch thin or ow that have Thin No  ch thin or ow that have that have that have that have	bunch trim  poor fruitfuln  Y  C  C  C  C  C  C  C  C  C  C  C  C	? Please in ness.  Bunch Trim Yes N	adicate for the
Other varieties (Please sp	do you ha	ave to bun ties you gro Bunch' Yes	ch thin or ow that have Thin No	bunch trim  poor fruitfuln  Y  C  C  C  C  C  C  C  C  C  C  C  C	? Please in ness.  Bunch Trim Yes N	adicate for the
Other varieties (Please sp	do you ha	ave to bun ties you gro Bunch' Yes	ch thin or ow that have Thin No  ch thin or ow that have Thin No  ch thin or ow that have that have that have that have	bunch trim  poor fruitfuln  Y  C  C  C  C  C  C  C  C  C  C  C  C	? Please in ness.  Bunch Trim Yes N	adicate for the
Other varieties (Please sp	do you ha	ave to bun ties you gro Bunch' Yes	ch thin or ow that have Thin No  ch thin or ow that have Thin No  ch thin or ow that have that have that have that have	bunch trim  poor fruitfuln  Y  C  C  C  C  C  C  C  C  C  C  C  C	? Please in ness.  Bunch Trim Yes N	adicate for the
Other varieties (Please sp	do you ha	ave to bun ties you gro Bunch' Yes	ch thin or ow that have Thin No  ch thin or ow that have Thin No  ch thin or ow that have that have that have that have	bunch trim  poor fruitfuln  Y  C  C  C  C  C  C  C  C  C  C  C  C	? Please in ness.  Bunch Trim Yes N	adicate for the
Other varieties (Please sp	do you ha	ave to bun ties you gro Bunch' Yes	ch thin or ow that have Thin No  ch thin or ow that have Thin No  ch thin or ow that have that have that have that have	bunch trim  poor fruitfuln  Y  C  C  C  C  C  C  C  C  C  C  C  C	? Please in ness.  Bunch Trim Yes N	adicate for the

Fruitfulness Scoping Project - Questionnaire

~	the last 5 seasons d in more than one	•		•	•	e follow	ing prol	olems				
	Bud death											
	Low percent bud	hurst										
	Uneven budburst											
	Low shoot numbers per vine											
	Dominance of apical shoots											
	Excessive number of barren shoots											
	Excessive number of undersized inflorescences											
	Inflorescence abscission (inflorescence fails to grow, then drops off)  Inflorescence death (partial or complete death of a normally developing											
	inflorescence, pri		_	note de	atii 01 a 110	illially (	ic v clopi	115				
	Flower shatter pr		O,	dividu	al flowers	fall off l	oefore o	pening				
	leaving an almost		• •				,					
Sectio	n C. Factors co	ntribut	ting to fr	uitful	ness and	l mana	gemer	nt				
strate	gies.											
-	your experience, v	-		ach of	the follow	ing have	in deter	rmining the				
Iruitiuii	ness of your vines?			~	36.1			**				
		No Impact	Negligible	Some	Moderate	Large	Huge	Unsure or No opinion				
		ттраст						rvo opinion				
Your man	nagement practices											
Climate												
Source of	budwood											
Rootstocl	C											
Soil												
O15 Ta	what autont door	anah af	the fellow		acts of <b>alix</b>	nata aff	Soot tha f	mitfulnoss				
-	what extent does vines? (Please tick)	cacii oi	ine ionow	mg asp	ects of citi	nate an	ect me i	ruitiumess				
<b>3</b>	, , , , , , , , , , , , , , , , , , , ,	No Impact	Negligible	Some	Moderate	Large	Huge	Unsure or No opinion				
Temperat	ure											
Rain												
Light												
O16 To				1	C 41a a Ca 11 a v		t£-					
-	your experience to ement affect the fr					ving asp	ecis oi v	/meyaru				
		No Impact	Negligible		Moderate	Large	Huge	Unsure or No opinion				
Nutrition												
Water												
	nanagement					- <u> </u>						
Trellis de	_											
GA	<i>3</i>											
Dormex		П		П		П	П					

Fruitfulness Scoping Project - Questionnaire

Q17. Have you evaluated any vineyard management practices to improve fruitfulness of problem varieties?			
Yes $\square$ No			
Please briefly describe the management practices evaluated and indicate if each was effective or ineffective. <i>If additional space is required, please attach a separate sheet.</i>			
Vineyard management practice ev	valuated	Effective	Ineffective
4			
O19 Will you game and if the much law of law fruitful age is not solved?			
Q18. Will you remove vines if the problem of low fruitfulness is not solved?  Yes   No			
100			
If yes, please list the varieties likely to be removed.			
Variety	Rootstock(s) (optional)		
		8	
		,	
Q19. Additional Comments.			
(Please add any comments, thoughts or information on the problem of low fruitfulness in table group wings, as well as solutions for averaging the graphers)			

in tablegrape vines, as well as solutions for overcoming the problem.)

## **APPENDIX 2.**

## **Grower Comments and Questions from Regional Forums**

## **LIGHT (ENTERING CANOPY):**

#### Mildura.

Budburst to flowering

- Shoot thinning to increase light entering canopy to
  - ⇒ Improve quality current season bunches
  - ⇒ Better bud fruitfulness (BF) next year
- Shoot thinning can also have negative impact on BF, space created in canopy encourages new growth (lateral shoots?) → closes canopy and no increase in BF.

## General

- Light required from just after budburst to after harvest.
- Too much light immediately after flowering can damage canes for following year.
- Less light required veraison to harvest.
- Light from after budburst to prior veraison important for good BF in following year; optimum filtered or dappled light.

#### Related factors

Soil type, trellis design, row orientation all contribute to amount of light entering canopy. Also irrigation, N nutrition, rootstock (perhaps).

Light affects fruit bud formations at 3 times:

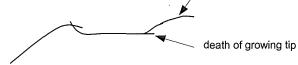
- 1. before veraison, ie. during December small impact.
- 2. veraison moderate impact on BF.
- 3. harvest to leaf-fall aids maturity of canes; light important during this period; period when light has biggest impact on BF.

## Robinvale

Light interception during November and December (ie flowering to pre-veraison).

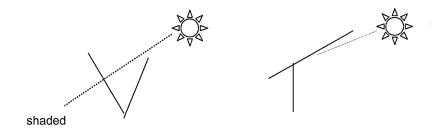
#### Sloping T

- Foliage lines in mat; particularly bad/dense on low side
- Canes are poor quality
- Long internodes
- · Canes dieback from tip
- Weaker
- Shorter
- Also can see more lateral extensions from shoot tip (growing tip death)



## Trellis design and shading

- exposed side best canes; 60-70% difference E>W.
- west side = least light → lower BN and poorer FQ.



## Queensland

Remove lateral shoots  $\stackrel{\cdot}{\Rightarrow}$  increased BF following year (but tried only one year).

## **TEMPERATURE**

#### Robinvale

- High temperatures (35°C) for 3 weeks after flowering increases BF following year.
- Cold and wet conditions at budburst → uneven budburst (bb)
  - $\rightarrow \Psi$  budburst
- · Cool spring decreases bb in following season

#### Mildura

High temperatures (42°C) during 2 week period after flowering did not adversely affect BF following year.

- Low temperature at budburst decreases budburst (%) and bunches. Dormex helps.
- High temperature (not specified) from just before flowering to just after veraison increases BF (positive affect).

## Queensland

- Cool spring slows shoot growth and low BF next season.
- Cool conditions after budburst can continue through to flowering.
- Hot conditions through entire season (2002) low crop following year (2003).
- Cold temperatures after Dormex applied → poor budburst.

## Questions - information not known

- 1. Covers: effects on (1) temperature and (2) light when applied veraison to harvest.
  - causes cane death?
- 2. Cincturing effectiveness
- 3. Vine vigour impact on BF, competition with floral initiation/developing primordium.
- 4. Sultana information required effectiveness of TS (as rootstock) on BF.
- 5. Bud count impact, appropriate level.

## WINTER CONDITIONS

## Sunraysia:

- wet winter → highly fruitful vines
- dry winter (also means more frosts)/low rainfall → slow and weak shoot growth after budburst
- mild winters → sporadic uneven bb

## Queensland:

- cold winter → larger bunches and more bunches (probably due to increased % budburst).
- cold (temperature not specified) after Dormex application → sporadic budburst.
- 15°C at Dormex application → even budburst.

#### **RAIN**

#### Robinvale:

Leaf-fall to budburst:

good rain → better performance following season; u/vine sprinklers to emulate rain (winter).

#### Queensland:

rain – nil affect on fruitfulness; good rain November (pre veraison to pre harvest)  $\rightarrow$  better fruitfulness following year.

## **DORMEX**

- essential to increase BF in current year, ie maximises budburst, number of shoots and hence bunches.
- positive influence on following year spray crown promotes better renewal cane growth.

GoGrape. Assisting industry development.

TG04002

David Oag Department of Primary Industries and Fisheries, Queensland.





## TG04002

## Project Leader.

David Oag
Department of Primary Industries and Fisheries
PO Box 501, Applethorpe, Qld 4380
t. 07 4681 6100
f. 07 4681 1769
email david.oag@dpi.qld.gov.au

## Key Personnel.

Clinton McGrath, Department of Primary Industries and Fisheries, Applethorpe, Queensland.

lan Cameron, Western Australian Department of Agriculture, Perth.

14 May 2005.

## **Acknowledgements**

Department of Primary Industries and Fisheries provided financial support for this project, along with a voluntary contribution from each of the grower members of GoGrape and matching funding from Horticulture Australia Ltd.

## **Disclaimer**

Any recommendations contained in this publication do not necessarily represent current Horticulture Australia policy. No person should act on the basis of the contents of this publication, whether as to matters of fact or opinion or other content, without first obtaining specific, independent professional advice in respect of the matters set out in this publication.

## **Media Summary**

## Tablegrape growers improve skills and productivity.

Tablegrape growers in southern Queensland who participated in the GoGrape project have been instrumental in developing improved production practices for the variety Menindee Seedless.

Each year the GoGrape groups at Mundubbera and St George undertake activities and on farm trials designed to develop production practices appropriate for local growing conditions. Grower members of GoGrape are actively involved and conduct one or more on farm trials each season, with the assistance of viticulturists from Department of Primary Industries and Fisheries (DPIF).

DPIF Senior Horticulturist Mr David Oag said "preliminary results of on farm trials undertaken during the 2004/05 season, have identified several production practices that show promise in increasing the fruitfulness of Menindee Seedless. Followup work is planned for this coming season to reaffirm the results," he said.

Highlights of the 2004/05 programme of activities were the visit to Queensland by Western Australian Department of Agriculture tablegrape specialist Mr Ian Cameron, and the seminars held in each of the major tablegrape growing districts. The seminars included a wealth of information on practices for growing tablegrapes in subtropical environments, particularly details of how to grow the relatively new varieties Dawn Seedless and Crimson Seedless.

"The seminars attracted tablegrape growers from across Queensland and were very well received" Mr Oag said.

The grower members of GoGrape have planned an extensive list of activities for the coming season (2005/06). Most field work in previous seasons has concentrated on improving fruitfulness of Menindee Seedless.

GoGrape growers have expanded the list of on farm trials for next season to include work on Crimson Seedless and specific management practices for Menindee Seedless, such as cincturing, GA rates and crop load. Both the Mundubbera and St George GoGrape groups have also started an analysis of the profitability and costs of production for Menindee Seedless.

Tablegrape growers interested in joining GoGrape are invited to contact David Oag at DPIF (phone 07 4681 6100) and are encouraged to discuss the project activities with fellow tablegrape growers who are members of GoGrape.

## **Technical Summary**

GoGrape aims to increase the skills and knowledge of tablegrape growers in southern Queensland, and increase vineyard productivity and the profitability of tablegrape businesses. GoGrape attracts those individuals who actively seek solutions to the issues and challenges confronting their success as tablegrape growers. Membership is voluntary but growers must be willing to actively participate in the on farm trials and other activities planned by each group. GoGrape groups have been operating at St George and Mundubbera for several years.

The major field activity undertaken during the 2004/05 season was the comparative vine performance monitoring of Menindee Seedless. Each GoGrape grower tags several vines in a block of Menindee Seedless. Data is collected from these vines at pruning, before flowering, harvest and during autumn, to reflect the performance of the block and assist growers in managing their vines.

Viticulturists with DPIF provide training in the specific monitoring techniques required, and assist each GoGrape grower in collecting the data. The data from all GoGrape growers is collated and an average result calculated for each district. A simple benchmarking exercise is then undertaken to determine the relative performance of each vineyard. Reports are provided during the season to each GoGrape grower and include suggested changes in management practices.

A new initiative this season (2004/05) was a personal interview with each GoGrape grower to review the results from their vineyard, explore the causal factors and discuss possible changes in vine management practices. This approach has proven highly effective and gained considerably more information from the data collected.

The project has become very effective as a result of the pool of information that has been accumulated over three seasons. The value of the project will continue to increase exponentially as relationships between vineyard inputs and vine performance become clearer with additional field data.

GoGrape growers have recognised the potential to generate knowledge, and that improved production practices are related to the level of their input. Both GoGrape groups have significantly expanded the list of planned activities for the coming season (2005/06). Preliminary results of on farm trials have identified several management practices that appear to increase fruitfulness of Menindee Seedless. GoGrape growers at Mundubbera and St George will conduct trials to refine the use of cincturing, GA rates and post harvest pruning for Menindee Seedless. Growers at St George will also undertake several on farm trials to improve their knowledge of how to grow Crimson Seedless.

## Introduction

GoGrape is a project designed to develop tablegrape production practices appropriate for local growing conditions and improve the knowledge of tablegrape growers. The success of the project is dependent upon participation by grower members. GoGrape attracts those individuals who actively seek solutions to the issues and challenges confronting their success as tablegrape growers. The ultimate objective of GoGrape is to increase vineyard productivity and profitability of tablegrape businesses in southern Queensland.

GoGrape concentrates on developing viticultural technology and all aspects of tablegrape production up to farm gate. Hence there are synergies but no overlap with the activities of Grape Connect, which concentrates on marketing, whole of industry issues (eg imports) and the supply chain post farm gate. One outcome of GoGrape activities to develop more effective production practices is to improve fruit quality of Menindee Seedless. This feeds into the voluntary maturity standards for Menindee Seedless introduced by Grape Connect for the 2004/05 season.

## Field Work

## Comparative Vine Performance monitoring (Menindee Seedless)

The monitoring of key vine performance factors was again the major activity within GoGrape for season 2004/05. Data is collected on vine performance at four times - pruning, between budburst and flowering, harvest and during autumn in preparation for pruning. Growers also record vine management operations (eg shoot thinning, cincturing, Dormex and GA rates) and vineyard inputs (eg fertilizer). This information is used to explain and understand the actual vine performance, and from this identify those viticultural practices that are effective in improving the performance of Menindee Seedless.

There have now been three successive seasons in which the same data has been collected. The combined pool of data is starting to reach a critical mass that enables trends and relationships between vineyard practices and vine performance to be established.

Results from season 2004/05 indicate cincturing is highly effective in increasing fruitfulness of Menindee Seedless in the following season. A comparison of cinctured and non-cinctured vines across several vineyards in the Mundubbera district, found a four-fold increase in the percent fruitful shoots on cinctured vines and a five-fold increase in the number of inflorescences. Grower experience also supports the greater fruitfulness of cinctured vines. However, these results should be treated with caution as they are for only one season and need to be confirmed longer term over several more seasons. Several growers indicated they cincture to increase berry size in the current season, as well as to improve fruitfulness in the following season.

At St George there was no significant effect of cincturing on fruitfulness, either percent fruitful shoots or number of inflorescences before flowering. It is important to note that the average percent fruitful shoots at St George (50%) was considerably higher than at Mundubbera (9% not cinctured; 38% cinctured). On the surface this result could mean that regional growing conditions at St George are more conducive to increasing fruitfulness and have a greater effect on fruitfulness than cincturing. Several more years of vine performance data is required to clarify the apparent

insignificant effect of cincturing on fruitfulness at St George and confirm the relationship between regional growing conditions and fruitfulness.

A few more years' data will confirm, or refute, the early trends identified to date. Once a relationship has been reliably established the information can be circulated throughout the broader Queensland tablegrape industry, for adoption by growers outside the GoGrape groups.

Data from 2004/05 and previous seasons is being reviewed to identify any relationships between vineyard practices and vine performance. Interactions of particular interest to GoGrape growers are % Dormex v % budburst and the relationship between nitrogen rates (kgN/ha/yr) and cincturing on fruitfulness. This process will be continued over the next few months with analysis of the data for considerably more possible interactions.

Results of the dormant bud dissections from canes collected in May 2005 support the apparent increased fruitfulness as a result of cincturing. Shoot and bunch counts to be recorded before flowering will provide another opportunity to confirm the relationship between cincturing and fruitfulness.

Dormant bud dissections proved to be a useful predictor of fruitfulness in the 2004/05 season (Figure 1) in most vineyards. Canes were collected during autumn and buds dissected to determine the level of infestation and damage due to bud mite, the level of bud death, and the percent fruitful buds at individual node positions along the cane.

# Percent fruitful buds (dormant bud dissections) as a prediction of % fruitful shoots.

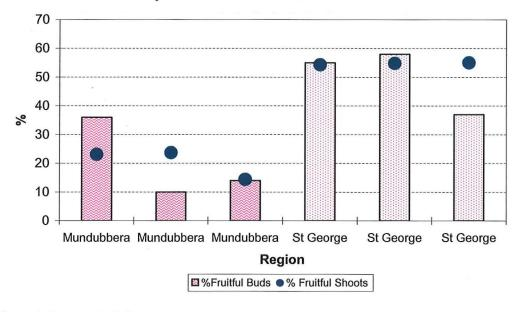


Figure 1. Dormant bud dissections as a prediction of fruitfulness in the following season.

The timely return of results has enabled growers to review their management options for pruning, and adjust management plans for the early part of the coming (2005/06) growing season. In the written individual reports returned to each GoGrape grower, project staff provided an interpretation of the May 2005 bud dissection results along with suggested management strategies. It is notable that several vineyards have levels of bud mite that require control treatments this season.

## Individual Grower Reports

Individual reports were prepared for each GoGrape grower, based on pruning data, shoot and bunch counts before flowering, harvest data, and the fruitfulness of dormant buds in autumn. Reports included the results from the grower's vineyard and the average results for both Mundubbera and St George districts by way of comparison.

For the first time, an interview was conducted with each GoGrape grower immediately prior to the end of season review group meeting. This enabled additional information on inputs and vineyard practices applied during the season (2004/05) to be collected. However, the greatest benefit of the interview was the opportunity to discuss the results from the grower's vineyard, explore the likely factors contributing to the observed vine performance and suggest changes to the programme of vine management in the coming season (2005/06).

Another benefit was that the interview helped each grower to think about the important issues that arose during the season just completed and focus on field trials or activities that would address the issues important to each group. Consequently, each group has developed a strategically targeted and far more extensive list of activities for 2005/06 than in previous seasons, that builds upon the knowledge acquired so far.

The individual grower interviews proved highly effective and will be undertaken during autumn in future seasons.

## Measuring Berry Growth

Last season, several growers undertook berry growth measurements themselves for the first time. Berry growth measurement was a new skill and vine performance monitoring technique introduced in 2004/05 to both GoGrape groups. It was a little too late in the season for growers at Mundubbera to start measuring berry growth, however several growers at St George tried the technique for the first time.

Measuring berry growth will be undertaken by all GoGrape growers this coming season (2005/06).

The rate of berry growth is very sensitive to several inputs (eg water stress) and as such can be used as an early indicator/detector of suboptimal growing conditions. The experience in Western Australia has been that weekly measurements of berry growth have assisted tablegrape growers to manage their vines more effectively. It also leads to growers having a greater understanding of the impacts of both vine management practices and environmental growing conditions on vine performance. A better understanding of how vines respond to the growing conditions in Queensland is the primary reason why berry growth measurements have been introduced to GoGrape.

## Costs of Production

It was put to the GoGrape groups during the end of season review meetings that a study of production costs for Menindee Seedless be initiated. GoGrape growers have undertaken to supply details of production costs for the 2004/05 season, and an analysis of production costs for 2004/05 has commenced.

At this stage it was agreed to confine the study to operating costs only. The plan is to continue the economic study in future seasons, with the possibility of breaking down each vineyard operation into more specific details.

The purpose of the study is to identify cost effective strategies as well as uneconomic vineyard operations, and to establish the profitability of growing Menindee Seedless relative to other varieties.

#### Dawn Seedless rootstock trial

A small field trial was planted in the vineyard of one GoGrape grower at Mundubbera. The trial consists of 10 rootstocks, including own roots, for a total of 30 vines. The objectives of the trial are (i) to assess Dawn Seedless as an alternative early season, white seedless variety and (ii) to identify rootstocks suitable for Dawn Seedless.

All results from the field trial must be treated as indicative only, and need to be confirmed with further field experience or a replicated rootstock trial. The trial contains a single plot of three vines of each rootstock. The rootstocks included are SO4, Freedom, Ramsey, K51-32, 101-14, 5BB Kober, 1103 Paulsen, 140 Ruggeri (2 clones) and own roots. The rootstocks were chosen for their:

- (i) ability to advance harvest time (SO4, Freedom, 101-14)
- (ii) high vigour (Ramsey, K51-31, Freedom, 140 Ruggeri)
- (iii) good fruit quality, in particular large berry size (5BB Kober, 140 Ruggeri)
- (iv) superior performance in previous rootstock trials in the Mundubbera district (Freedom, 1103 Paulsen).

A replicated rootstock trial of Dawn Seedless grafted to six rootstocks was planted at St George in 2002. Whilst not a part of the GoGrape project, results obtained from this trial can be added to information from the non-replicated trial at Mundubbera to develop a more comprehensive picture about rootstocks suitable for Dawn Seedless.

## **Technology Transfer**

Both GoGrape groups agreed that obtaining detailed information on the latest cultural practices for producing quality tablegrapes was an important immediate issue for them, and that the way to access this information was to invite specialist tablegrape viticulturists to Queensland. It was decided that the first invitation be extended to Mr lan Cameron on account of the amount of work his team has done on Dawn Seedless, Crimson Seedless, Red Globe and with tablegrapes in the Carnarvon district of WA. There are a number of similarities, as well as notable differences, in the growing conditions of Carnarvon, WA and the major tablegrape production districts in Queensland. The latitude of Carnarvon (24° 53'S) is similar to, and approximately midway between Emerald (23° 31'S) and Mundubbera (25° 35'S).

Mr Ian Cameron visited Queensland in October 2004, which coincided with flowering or just after flowering. Half-day seminars attracted good numbers of tablegrape growers at Mundubbera (10), St George (13) and Emerald (12). Whilst there is currently no GoGrape group at Emerald, the possibility of starting a group has been discussed. The seminars were open to non-GoGrape tablegrape growers as part of the servicing whole of industry objective of both DPIF and HAL.



Figure 2. GoGrape seminar with Mr Ian Cameron at St George.

Sessions were also held in the field with Mundubbera and St George GoGrape growers. A primary purpose of the vineyard sessions was for Mr Cameron to demonstrate how to select inflorescences for measuring berry growth. Growers also had the opportunity to discuss aspects of tablegrape growing of interest to them. At Mundubbera where there are a number of growers with Red Globe, there was discussion about the optimum vine management practices for maximum berry size. Discussions at St George focused on the anticipated suitability of Crimson Seedless to local conditions and production practices.

Queensland tablegrape growers were impressed with the comprehensive information that had been developed in Western Australia on management practices and how to grow tablegrapes. The immediate response was to ask why such an R&D effort had not or was not occurring in Queensland. The realisation quickly followed that a similar

amount of information relevant to their own growing conditions could be generated by undertaking small trials themselves and with the assistance of a DPIF viticulturist through projects such as GoGrape.



Figure 3. Mundubbera GoGrape growers discussing production practices for Red Globe with Mr Ian Cameron.

The seminars were very well received with numerous positive comments from growers at each location.

In addition to the wealth of information growers received on growing tablegrapes, there were several notable outcomes from the seminars:

- 1. There was considerable interest in Dawn Seedless as an early season, white seedless grape. Hence, as described on page 8, work is planned in the observational rootstock trial at Mundubbera and in the replicated rootstock trial at St George The level of interest in Dawn Seedless amongst growers at Emerald will be explored to ascertain the potential to plant a small field trial there.
- 2. Mr Cameron predicted it would not be possible to produce well coloured, quality Crimson Seedless fruit at Emerald and Mundubbera, and only a marginal possibility at St George. The concern was that the growing conditions in Queensland tablegrape production districts would lead to considerable difficulty in developing colour. GoGrape growers at St George with Crimson Seedless have planned several trials and committed to collecting vine performance data in the coming season (2005/06).
- 3. Berry growth measurements are to be undertaken by GoGrape growers at St George and Mundubbera this season. Growers now have an understanding of how the rate of berry growth can indicate unfavourable growing conditions and provide an early opportunity to adjust management practices

The higher level of commitment by GoGrape growers to undertake trials in their vineyards during the coming season (2005/06) can partly be attributed to the seminars and information presented.

## **Activities Planned for Next Season (2005/06)**

End of season review meetings were held in May with both the Mundubbera and St George GoGrape groups. These meetings were to discuss the information derived from the comparative vine performance monitoring of Menindee Seedless, as well as the important issues that arose during the season (2004/05). Each group then determined the priorities for the following season (2005/06) and planned the activities to be undertaken.

The members of GoGrape have this year committed to undertake a considerable list of activities. It appears this is in response to the value of the information being generated within GoGrape, and the realisation by growers that the more activities they undertake, the more of their questions about tablegrape growing that can be answered.

During the group meetings the average performance of Menindee Seedless vines in each district was discussed and the factors contributing to that performance were explored. A comparison of vine fruitfulness (bunch number, percent fruitful shoots) and yield data clearly indicated vines that had been cinctured in the previous season (ie approx. Oct 2003) were substantially more fruitful. The effect of cincturing will be further investigated in 2005/06.

The following list of field trials and activities have been planned by the St George GoGrape group for season 2005/06.

## 1. Comparative Vine Performance Monitoring - Menindee Seedless.

Continue this major activity as in previous years. Build on the pool of knowledge being accumulated on how to grow Menindee Seedless.

## 2. Berry Growth Measurements.

- (i) Menindee Seedless.
- (ii) Crimson Seedless.

Weekly measurements through to harvest. Establish berry growth curves for each variety.

## 3.Effect of Cincturing

(i) Menindee Seedless.

Small field trials of cinctured and not cinctured vines. Compare effect on berry size at harvest and fruitfulness in the following season (2006).

(ii) Crimson Seedless.

Small field trials (3) to investigate the effect of cincturing at veraison on colour development.

## 4. Crop load.

- (i) Menindee Seedless. Establish what is the desirable crop load for Menindee Seedless that will achieve optimum ripeness (sugar concentration), early harvest date and return a profitable income per hectare.
- (ii) Crimson Seedless. Evaluate several crop loads to establish the desirable crop load for optimum ripeness, fruit quality and profit per hectare.

## 5. Gibberellic acid (GA) Rates for Menindee Seedless.

A field trial to investigate rates of GA at flowering and berry sizing, and the effect on berry size at harvest and fruitfulness in the following season.

## 6. Dormex Rates and Application Times.

Crimson Seedless. Evaluate several rates of Dormex and the timing of spray application (intervals between pruning and application), on percent budburst and resultant fruitfulness of vines.

#### 7. Dawn Seedless.

Conduct a preharvest farm walk through the replicated rootstock trial (St George) for growers to view the fruit quality, yield and relative harvest maturity times.

## 8. Costs of Production - Menindee Seedless.

Review operating costs. Identify cost effective practices, and uneconomic practices, and calculate breakeven cost.

## 9. Post Harvest Pruning - Menindee Seedless

Study the effect of post harvest pruning on the fruitfulness of Menindee Seedless in the following season.

At Mundubbera, all GoGrape growers will undertake for Menindee Seedless the comparative vine performance monitoring schedule and berry growth measurements, as well as document their costs of production. Individual growers have offered to conduct trials on (i) cincturing of Menindee Seedless, and (ii) effect of GA rates on berry size and return fruitfulness. Several growers are also interested in a trial on optimum crop load for Menindee Seedless. This work will only proceed if there are vines of sufficient fruitfulness for the high crop load treatments.

#### Communication.

A poster describing the objectives and activities of the GoGrape project was presented at the 2004 Grape Connect annual forum.

All other communication activities directly involved members of the GoGrape groups and have been previously discussed in this report (Individual Grower Reports page 7, Technology Transfer pages 9-10, End of season review meetings page 11).